SHERIFF'S OFFICE
ADA COUNTY
GARY RANEY, SHERIFF

Police Services Bureau
Monthly Report October 2010

Group A NIBRS Crime*

	YTD		Clearance Rate 2010 YTD	2010		
	2009	2010		August	September	October
Person Crime*	657	640	61.4%	72	59	60
Property Crime*	1,217	1,267	29.4%	126	125	168
Society Crime*	467	470	89.6%	43	42	41
Total	**2,341**	**2,377**	**49.9%**	**241**	**226**	**269**
Felony	1,029	1,031	44.8%	89	116	135
Misdemeanor	1,310	1,338	53.9%	152	109	134

ACSO Jurisdiction Population
COMPASS 2009: 104,600
COMPASS 2010 (proposed): 101,430
% Change -3.0%

Group A NIBRS Crime Rate YTD (per 1,000)
2009: 22.4
2010: 23.4
% Change 4.7%

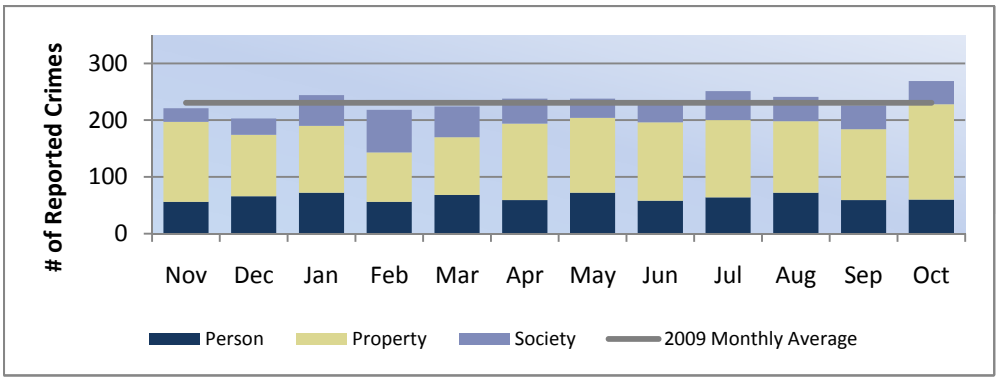

2009 Clearance Rates
Person: 70.6%
Property: 28.9%
Society: 91.9%
Total: 52.5%

Felony: 44.0%
Misdemeanor: 59.1%

As of February 2010

*Group A NIBRS Crime include the Person, Property, and Society offense categories listed below.
*Person Crimes: Assault, Homicide, Kidnapping/ Abduction, Forcible and Non-forcible Sex Offenses
*Property Crimes: Arson, Bribery, Burglary, Counterfeiting/ Forgery, Destruction/ Damage/ Vandalism of Property, Embezzlement, Extortion/ Blackmail, Fraud Offenses, Larceny/ Theft Offenses, Motor Vehicle Theft, Robbery, Stolen Property Offenses
*Society Crimes: Drug/ Narcotic Offenses, Gambling, Pornography/ Obscene Material, Prostitution, Weapon Law Violations

Police Activity

	YTD		2010		
	2009	2010	August	September	October
Calls For Service† (Total)	17,956	17,271	2,035	1,850	1,688
Total Response Time	8:04	7:58	7:59	7:54	8:15
Code 3‡ Calls For Service	452	384	53	41	27
Code 3‡ Response Time	4:43	4:49	4:41	5:02	5:12
Proactive Policing†	76,937	72,953	6,725	6,324	7,059
Reports (DR's)	12,558	11,201	1,166	1,077	1,152
Arrests§	2,712	2,191	223	192	206
Citations	10,729	7,083	608	558	586

October 2010
Top Calls For Service
Attempt To Locate Reckless Driver (70)
Welfare Check (68)
Suspicious Vehicle (63)
Auto Accident Non-Injury (61)
Burglary Alarm (59)
Loose/Dead/Injured Animal (53)

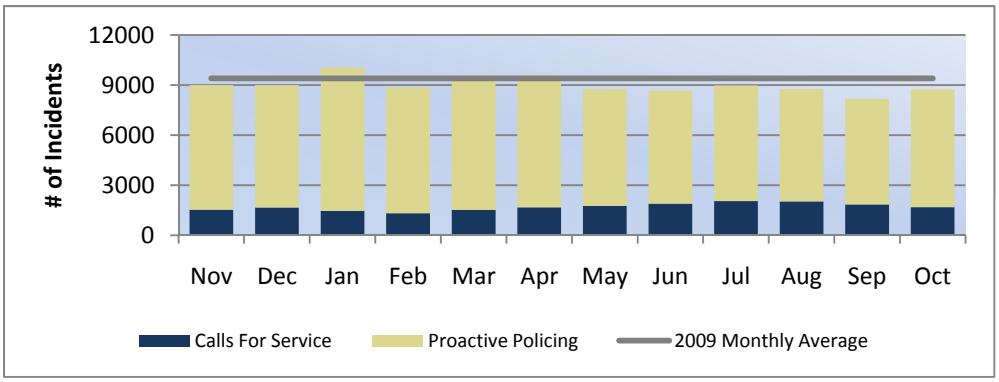

†Calls For Service: Citizen generated calls (911, non-emergency number, and cell phone); obligated time
†Proactive Policing: Traffic stops, field interviews, flag downs, citizen contacts, directed patrols, selective traffic enforcement, & problem solving; unobligated time
‡Code 3: Call requiring an Emergency Response when one or more of the following conditions is believed to exist: situation involves imminent potential for serious injury or death to any persons, in order to prevent or halt a crime of violence, when a serious public hazard exists, or emergency response will enhance the likelihood of apprehending a felony suspect.
§Arrest totals are based on the area in which the original crime occurred.

Property Crime

	YTD		2010		
	2009	2010	August	September	October
Vehicle Burglary	169	298	26	32	68
Residential Burglary	163	155	16	17	21
Commercial Burglary	32	36	0	0	2
Construction Burglary	8	5	0	0	0
Vandalism	288	280	33	29	35
Other**	557	493	51	47	42
Total	**1,217**	**1,267**	**126**	**125**	**168**
Construction Site Check	3,926	3,460	294	253	342
Property/Security Check	13,542	19,910	1,763	1,963	2,228

**Other Property Crimes include:

Arson, Bribery, Counterfeiting/ Forgery, Embezzlement, Extortion/ Blackmail, Fraud, Larceny/ Theft, Motor Vehicle Theft, Robbery, and Stolen Property Offenses

Traffic

	YTD		2010		
	2009	2010	August	September	October
Crashes					
Property Damage	409	370	37	37	46
Personal Injury	268	226	29	25	22
Fatal	3	4	1	0	0
Total	**680**	**600**	**67**	**62**	**68**
Alcohol-Related Crashes	45	39	8	5	1
Traffic Stops	35,076	27,114	2,335	2,021	2,306
DUI Arrests	492	513	60	36	46
Moving Citations	4,444	2,615	242	235	226

October 2010
Crashes by Time of Day

0000-0600 hrs	5
0600-0900 hrs	7
0900-1200 hrs	8
1200-1500 hrs	**17**
1500-1800 hrs	**20**
1800-2100 hrs	6
2100-2400 hrs	5

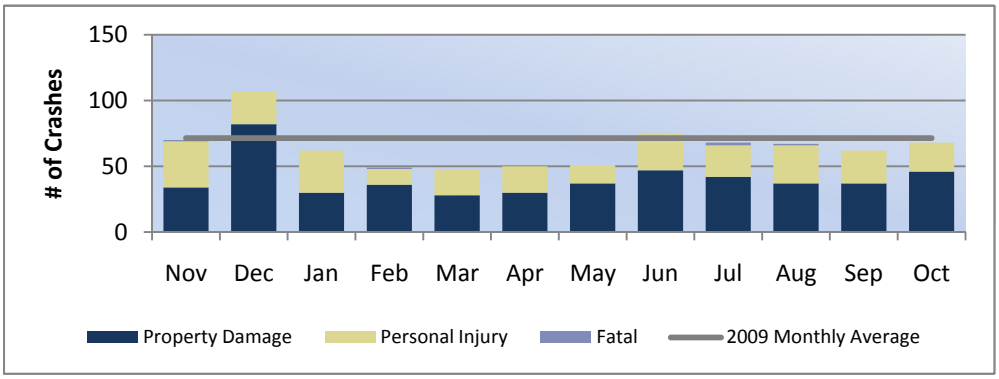

October 2010
Crashes by Day of Week

Sunday	**11**
Monday	7
Tuesday	8
Wednesday	**12**
Thursday	5
Friday	**19**
Saturday	6

October 2010
Top Crash Contributing Circumstances

Following Too Close (20)
Failed To Yield (14)
Inattention (11)
Drove Left Of Center (5)

July - September 2010
Top Crash Intersections

Highway 44 & Eagle Rd (5)
State St & Linder Rd (5)
Chinden Blvd & Linder Rd (4)
Eagle Rd & Riverside Dr (3)
Highway 44 & W State St (3)
State St & Highway 55 (3)
Emmett Hwy & Beacon Light Rd (3)
Amity Rd & Five Mile Rd (3)
Chinden Blvd & Fox Run Ave (3)