SHERIFF'S OFFICE
ADA COUNTY
GARY RANEY, SHERIFF

Police Services Bureau
Monthly Report February 2010

Group A NIBRS Crime*

	YTD			2009	2010	
	2009	2010	Clearance Rate 2010	December	January	February
Person Crime*	124	125	43.2%	66	71	54
Property Crime*	178	204	13.2%	108	122	82
Society Crime*	132	111	87.4%	29	50	61
Total	**434**	**440**	**40.5%**	**203**	**243**	**197**
Felony	168	171	24.0%	86	105	66
Misdemeanor	265	267	51.3%	117	136	131

ACSO Jurisdiction Population
COMPASS 2009: 104,600
Projection 2010: 109,659
% Change 4.8%

Group A NIBRS Crime Rate YTD (per 1,000)
2009: 4.1
2010: 4.0
% Change -3.3%

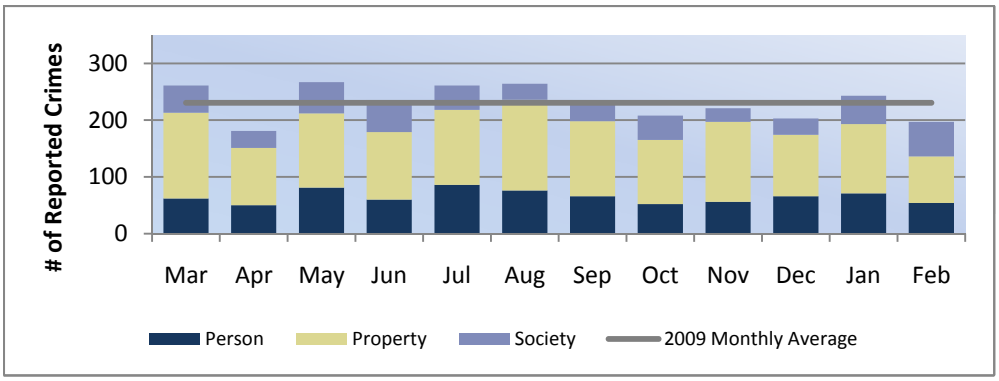

2009 Clearance Rates
Person: 70.6%
Property: 28.9%
Society: 91.9%
Total: 52.5%

Felony: 44.0%
Misdemeanor: 59.1%

As of February 2010

*Group A NIBRS Crime include the Person, Property, and Society offense categories listed below.
*Person Crimes: Assault, Homicide, Kidnapping/ Abduction, Forcible and Non-forcible Sex Offenses
*Property Crimes: Arson, Bribery, Burglary, Counterfeiting/ Forgery, Destruction/ Damage/ Vandalism of Property, Embezzlement, Extortion/ Blackmail, Fraud Offenses, Larceny/ Theft Offenses, Motor Vehicle Theft, Robbery, Stolen Property Offenses
*Society Crimes: Drug/ Narcotic Offenses, Gambling, Pornography/ Obscene Material, Prostitution, Weapon Law Violations

Police Activity

	YTD		2009	2010	
	2009	2010	December	January	February
Calls For Service† (Total)	2,903	2,788	1,663	1,469	1,319
Total Response Time	8:16	8:06	8:01	8:06	8:07
Code 3‡ Calls For Service	102	56	39	35	21
Code 3‡ Response Time	4:28	4:32	7:11	4:57	3:50
Proactive Policing†	15,159	16,128	7,341	8,575	7,553
Reports (DR's)	2,431	2,129	1,085	1,107	1,022
Arrests§	511	439	225	218	221
Citations	2,282	1,615	767	809	806

February 2010
Top Calls For Service

Suspicious Vehicle (67)
Burglary Alarm (63)
Welfare Check (60)
Attempt To Locate Drunk Driver (57)
Attempt To Locate Reckless Driver (44)

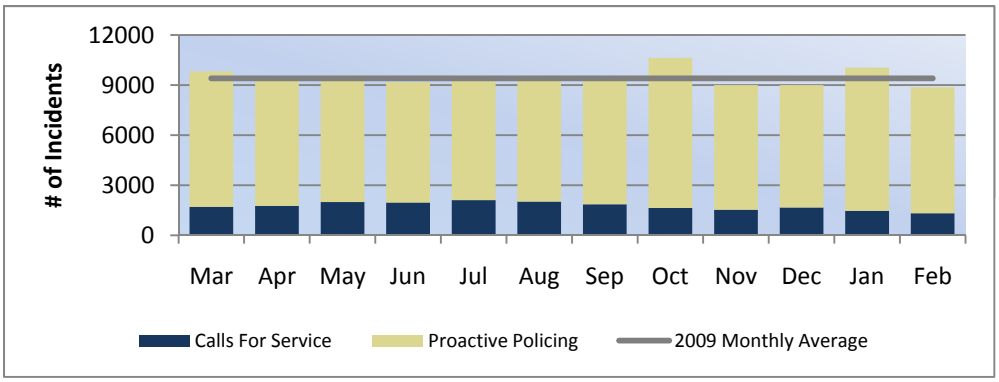

†Calls For Service: Citizen generated calls (911, non-emergency number, and cell phone); obligated time
†Proactive Policing: Traffic stops, field interviews, flag downs, citizen contacts, directed patrols, selective traffic enforcement, & problem solving; unobligated time
‡Code 3: Call requiring an Emergency Response when one or more of the following conditions is believed to exist: situation involves imminent potential for serious injury or death to any persons, in order to prevent or halt a crime of violence, when a serious public hazard exists, or emergency response will enhance the likelihood of apprehending a felony suspect.
§Arrest totals are based on the area in which the original crime occurred.

Property Crime

	YTD		2009	2010	
	2009	2010	December	January	February
Vehicle Burglary	12	39	11	19	20
Residential Burglary	18	16	7	10	6
Commercial Burglary	5	23	16	21	2
Construction Burglary	5	0	0	0	0
Vandalism	47	50	30	29	21
Other**	91	76	44	43	33
Total	**178**	**204**	**108**	**122**	**82**
Construction Site Check#	886	631	291	341	290
Property/Security Check	2,276	4,417	2,224	2,403	2,014

**Other Property Crimes include:
Arson, Bribery, Counterfeiting/ Forgery, Embezzlement, Extortion/ Blackmail, Fraud, Larceny/ Theft, Motor Vehicle Theft, Robbery, and Stolen Property Offenses

Traffic

	YTD		2009	2010	
	2009	2010	December	January	February
Crashes					
Property Damage	104	60	82	30	30
Personal Injury	42	44	25	32	12
Fatal	1	0	0	0	0
Total	**147**	**104**	**107**	**62**	**42**
Alcohol-Related Crashes	8	9	4	8	1
Traffic Stops	7,581	6,642	2,649	3,483	3,159
DUI Arrests	109	98	34	42	56
Moving Citations	902	527	334	249	278

February 2010
Crashes by Time of Day

0000-0600 hrs	1
0600-0900 hrs	5
0900-1200 hrs	4
1200-1500 hrs	**13**
1500-1800 hrs	**10**
1800-2100 hrs	6
2100-2400 hrs	2

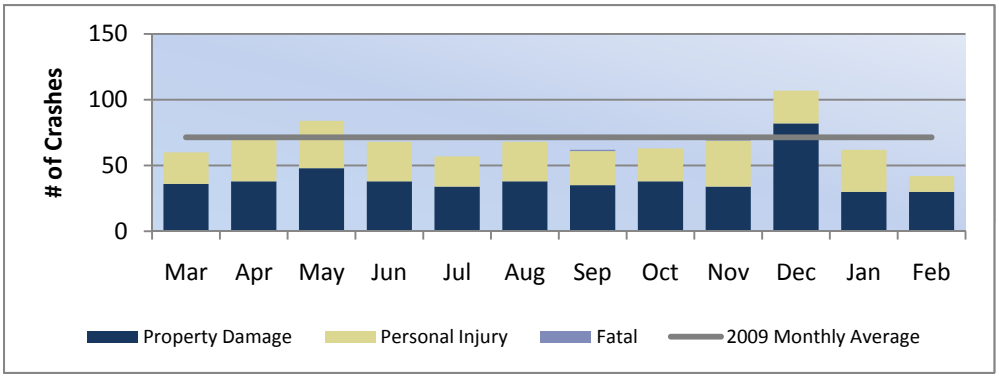

February 2010
Crashes by Day of Week

Sunday	4
Monday	**7**
Tuesday	5
Wednesday	**8**
Thursday	6
Friday	**7**
Saturday	5

October - December 2009
Top Crash Intersections

Highway 44 & Eagle Rd (8)
Five Mile Rd & Victory Rd (6)
Eagle Rd & Chinden Blvd (5)
Highway 44 & Edgewood Ln (5)
Highway 44 & W State St (4)
State St & Highway 55 (4)
Meridian Rd & Amity Rd (4)
Eagle Rd & Plaza Dr (4)
Eagle Rd & Riverside Dr (4)

February 2010
Top Crash Contributing Circumstances

Failed To Yield (14)
Inattention (12)
Following Too Close (9)
Distraction In/On Vehicle (4)