City of Star Police

Monthly Report September 2013

Group A NIBRS Crime*

	YTD		Clearance Rate 2013 YTD	Past 3 Months		
	2012	2013		July	August	September
Person Crime*	31	49	38.8%	6	3	0
Property Crime*	84	80	13.8%	16	5	9
Society Crime*	23	33	81.8%	4	1	3
Total	**138**	**162**	**35.2%**	**26**	**9**	**12**
Felony	56	60	28.3%	5	3	7
Misdemeanor	82	102	39.2%	21	6	5

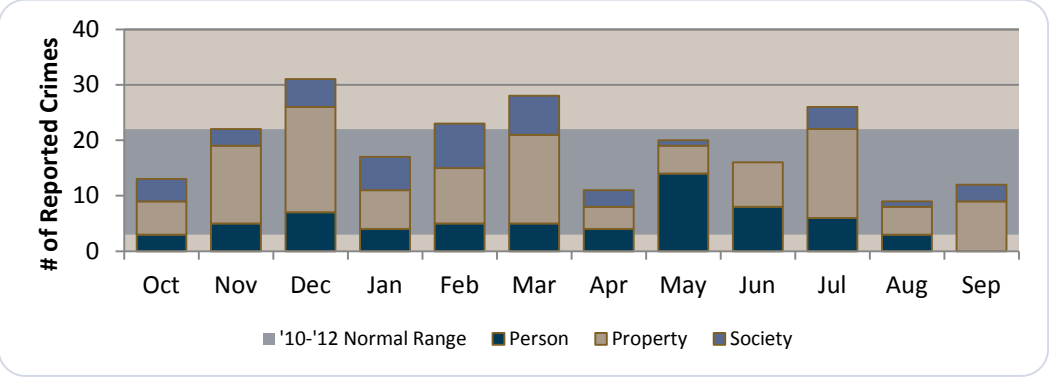

*Group A NIBRS Crime include the Person, Property, and Society offense categories listed below.
*Person Crimes: Assault, Homicide, Kidnapping/ Abduction, Forcible and Non-forcible Sex Offenses
*Property Crimes: Arson, Bribery, Burglary, Counterfeiting/ Forgery, Destruction/ Damage/ Vandalism of Property, Embezzlement, Extortion/ Blackmail, Fraud Offenses, Larceny/ Theft Offenses, Motor Vehicle Theft, Robbery, Stolen
*Society Crimes: Drug/ Narcotic Offenses, Gambling, Pornography/ Obscene Material, Prostitution, Weapon Law

Police Activity

	YTD		Past 3 Months		
	2012	2013	July	August	September
Calls For Service† (Total)	979	1,147	161	141	121
Total Response Time	6:45	5:58	5:19	6:14	4:56
Code 3‡ Calls For Service	16	14	2	1	3
Code 3‡ Response Time	3:57	3:43	4:16	1:51	3:46
Proactive Policing†	5,957	6,311	740	694	723
Reports (DR's)	372	377	45	37	39
Arrests§	109	106	10	7	7
Citations	558	541	77	59	45

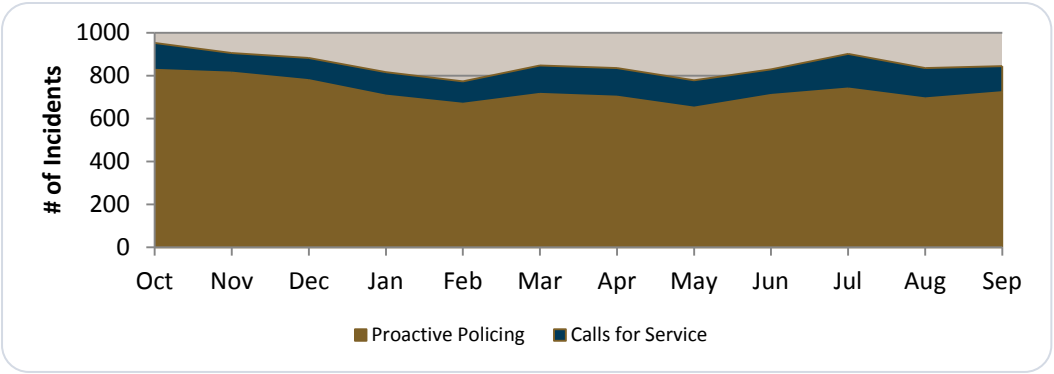

City of Star Population

COMPASS 2012: 6,030
COMPASS 2013: 6,480
% Change 7.5%

Group A NIBRS Crime Rate YTD (per 1,000)

2012: 22.9
2013: 25.0
% Change 9.2%

2012 Clearance Rates

(as of March 2013)

Person: 76.1%
Property: 22.0%
Society: 82.9%
Total: 44.6%
Felony: 27.5%
Misdemeanor: 53.3%

September 2013

Top Calls For Service

Animal Problem (16)
Welfare Check (7)
Vehicle Crash (7)
Drunk Driver (6)
Theft (6)

†Calls For Service: Citizen generated calls (911, non-emergency number, and cell
†Proactive Policing: Traffic stops, field interviews, flag downs, citizen contacts, directed patrols, selective traffic enforcement, & problem solving;
‡Code 3: Call requiring an Emergency Response when one or more of the following conditions is believed to exist: situation involves imminent potential for serious injury or death to any persons, in order to prevent or halt a crime of violence, when a serious public hazard exists, or emergency response will enhance the
§Arrest totals are based on the area in which the original crime occurred.

Selected Crimes/Incidents

	YTD		Past 3 Months		
	2012	2013	July	August	September
Burglary: Vehicle	27	8	1	0	3
Residential	4	8	1	1	0
Commercial	4	5	0	0	2
Vandalism	28	21	10	1	2
Domestic Battery/Assault	10	11	3	1	0
Property/Security/ Construction Site Checks	3,409	3,564	469	426	443
Welfare Check Incidents	105	70	7	3	7
Suicide-Related Incidents**	14	19	3	2	2

**Suicide-Related Incidents include Suicide, Attempted Suicide, Suicidal Subject, Hanging, Mental Hold, and Overdose. (Please note that overdoses can be accidental or intentional.)

Juvenile Crime
(by # of juveniles)

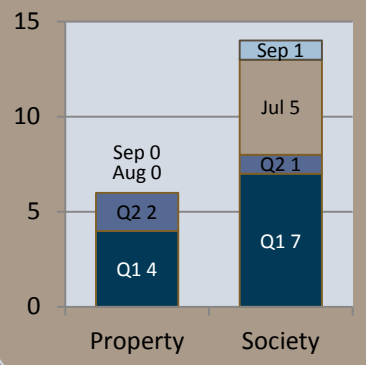

Traffic

	YTD		Past 3 Months		
	2012	2013	July	August	September
Total Crashes	**16**	**22**	**1**	**1**	**5**
Property Damage	8	13	1	0	4
Personal Injury	8	9	0	1	1
Fatal	0	0	0	0	0
Alcohol-Related Crashes	0	2	0	0	0
Traffic Stops	1,476	1,656	167	158	169
DUI Arrests	29	24	1	2	2
Moving Citations	244	222	17	27	16

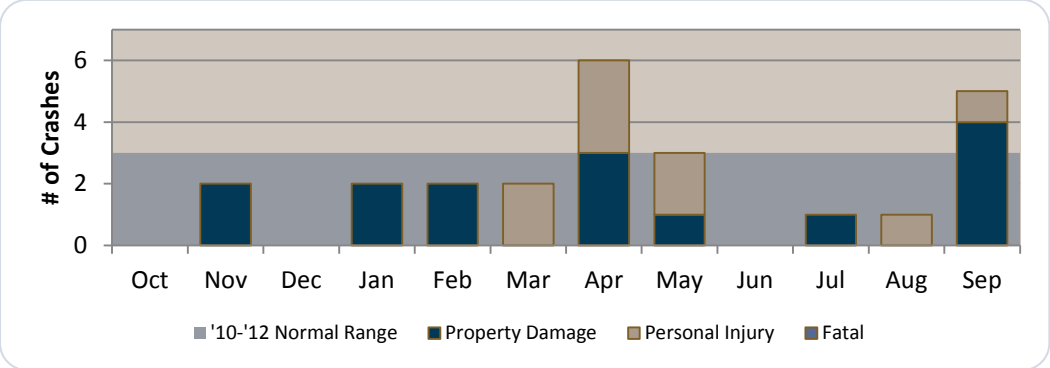

September 2013

Crashes by Time of Day

0000-0600 hrs	0
0600-0900 hrs	0
0900-1200 hrs	0
1200-1500 hrs	0
1500-1800 hrs	**1**
1800-2100 hrs	**4**
2100-0000 hrs	0

Crashes by Day of Week

Sunday	1
Monday	1
Tuesday	0
Wednesday	0
Thursday	**2**
Friday	0
Saturday	1

Top Crash Contributing Circumstances

Inattention (1)
Failed to Yield (1)
Following Too Close (1)
Improper Turn (1)