SHERIFF'S OFFICE
ADA COUNTY
GARY RANEY, SHERIFF

# Police Services Bureau
# Monthly Report June 2010

## Group A NIBRS Crime*

| | YTD 2009 | YTD 2010 | Clearance Rate 2010 YTD | 2010 April | 2010 May | 2010 June |
|---|---|---|---|---|---|---|
| **Person Crime*** | 377 | 386 | 58.5% | 59 | 72 | 57 |
| **Property Crime*** | 680 | 713 | 22.9% | 137 | 132 | 137 |
| **Society Crime*** | 317 | 287 | 88.2% | 43 | 32 | 29 |
| **Total** | **1,374** | **1,386** | **46.3%** | **239** | **236** | **223** |
| **Felony** | 555 | 575 | 37.2% | 101 | 95 | 110 |
| **Misdemeanor** | 817 | 804 | 53.0% | 137 | 140 | 112 |

**ACSO Jurisdiction Population**
COMPASS 2009: 104,600
COMPASS 2010: 101,430
**% Change -3.0%**

**Group A NIBRS Crime Rate YTD (per 1,000)**
2009: 13.1
2010: 13.7
**% Change 4.0%**

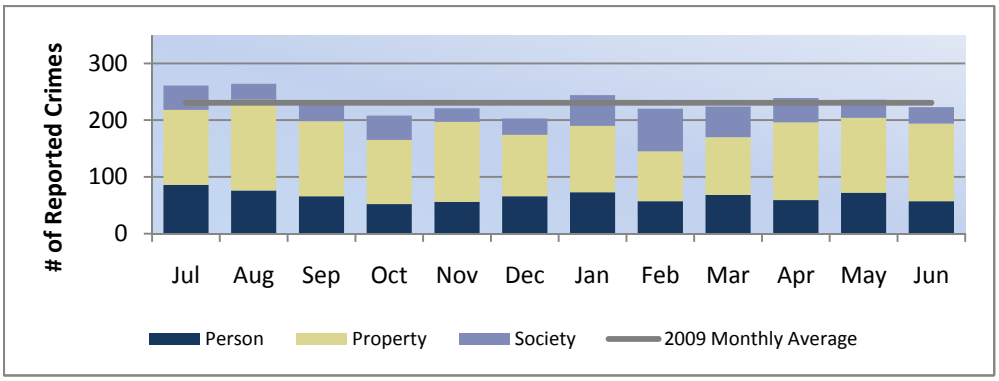


**2009 Clearance Rates**
Person: 70.6%
Property: 28.9%
Society: 91.9%
Total: 52.5%

Felony: 44.0%
Misdemeanor: 59.1%

As of February 2010

*Group A NIBRS Crime include the Person, Property, and Society offense categories listed below.
*Person Crimes: Assault, Homicide, Kidnapping/ Abduction, Forcible and Non-forcible Sex Offenses
*Property Crimes: Arson, Bribery, Burglary, Counterfeiting/ Forgery, Destruction/ Damage/ Vandalism of Property, Embezzlement, Extortion/ Blackmail, Fraud Offenses, Larceny/ Theft Offenses, Motor Vehicle Theft, Robbery, Stolen Property Offenses
*Society Crimes: Drug/ Narcotic Offenses, Gambling, Pornography/ Obscene Material, Prostitution, Weapon Law Violations

## Police Activity

| | YTD 2009 | YTD 2010 | 2010 April | 2010 May | 2010 June |
|---|---|---|---|---|---|
| **Calls For Service† (Total)** | 10,323 | 9,652 | 1,677 | 1,769 | 1,896 |
| **Total Response Time** | 8:17 | 8:22 | 7:42 | 8:42 | 7:51 |
| **Code 3‡ Calls For Service** | 280 | 215 | 39 | 38 | 39 |
| **Code 3‡ Response Time** | 4:52 | 4:47 | 4:44 | 4:34 | 5:07 |
| **Proactive Policing†** | 45,735 | 45,911 | 7,937 | 6,996 | 6,772 |
| **Reports (DR's)** | 7,568 | 6,653 | 1,120 | 1,108 | 1,105 |
| **Arrests§** | 1,610 | 1,337 | 200 | 236 | 193 |
| **Citations** | 6,670 | 4,581 | 826 | 634 | 666 |

**June 2010**
**Top Calls For Service**
Attempt To Locate Reckless Driver (103)
Welfare Check (89)
Burglary Alarm (85)
Loose/Dead/Injured Animal (75)
Attempt To Locate Drunk Driver (64)
Auto Accident Non-Injury (60)

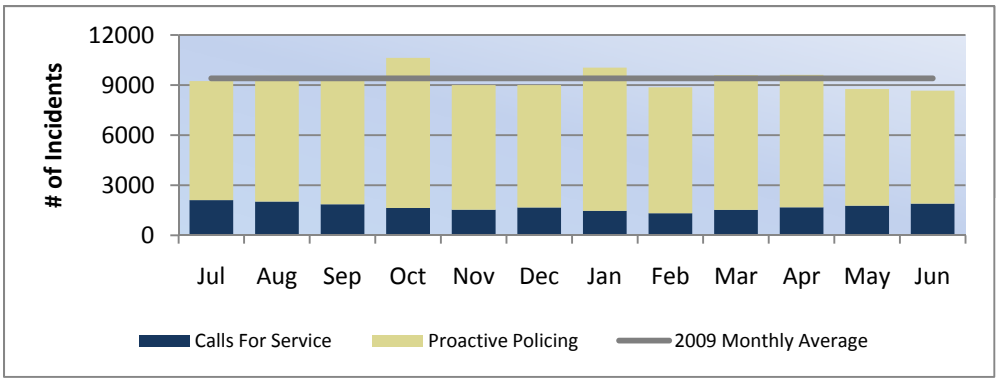


†Calls For Service: Citizen generated calls (911, non-emergency number, and cell phone); obligated time
†Proactive Policing: Traffic stops, field interviews, flag downs, citizen contacts, directed patrols, selective traffic enforcement, & problem solving; unobligated time
‡Code 3: Call requiring an Emergency Response when one or more of the following conditions is believed to exist: situation involves imminent potential for serious injury or death to any persons, in order to prevent or halt a crime of violence, when a serious public hazard exists, or emergency response will enhance the likelihood of apprehending a felony suspect.
§Arrest totals are based on the area in which the original crime occurred.

## Property Crime

| | YTD | | 2010 | | |
|---|---|---|---|---|---|
| | 2009 | 2010 | April | May | June |
| **Vehicle Burglary** | 83 | 143 | 28 | 24 | 32 |
| **Residential Burglary** | 83 | 82 | 18 | 19 | 13 |
| **Commercial Burglary** | 19 | 28 | 0 | 4 | 0 |
| **Construction Burglary** | 6 | 4 | 3 | 0 | 0 |
| **Vandalism** | 177 | 152 | 32 | 25 | 24 |
| **Other**** | 312 | 304 | 56 | 60 | 68 |
| **Total** | **680** | **713** | **137** | **132** | **137** |
| **Construction Site Check#** | 2,619 | 2,281 | 408 | 513 | 336 |
| **Property/Security Check** | 7,673 | 12,152 | 1,975 | 1,886 | 1,812 |

**Other Property Crimes include:
Arson, Bribery, Counterfeiting/ Forgery, Embezzlement, Extortion/ Blackmail, Fraud, Larceny/ Theft, Motor Vehicle Theft, Robbery, and Stolen Property Offenses

### Summer Juvenile Enforcement

**# of Juveniles Cited**

| | |
|---|---|
| June 2010: | 50 |
| *Monthly Average* | |
| Jan-May 2010: | 48 |
| Jan-Dec 2009: | 67 |

**# of Juveniles Field Interviewed**

| | |
|---|---|
| June 2010: | 15 |
| *Monthly Average* | |
| Jan-May 2010: | 6 |

## Traffic

| | YTD | | 2010 | | |
|---|---|---|---|---|---|
| | 2009 | 2010 | April | May | June |
| **Crashes** | | | | | |
| **Property Damage** | 264 | 199 | 30 | 37 | 38 |
| **Personal Injury** | 164 | 125 | 20 | 14 | 27 |
| **Fatal** | 2 | 1 | 0 | 0 | 0 |
| **Total** | **430** | **325** | **50** | **51** | **65** |
| **Alcohol-Related Crashes** | 30 | 21 | 8 | 2 | 1 |
| **Traffic Stops** | 21,146 | 17,799 | 3,216 | 2,473 | 2,358 |
| **DUI Arrests** | 312 | 315 | 59 | 59 | 50 |
| **Moving Citations** | 2,889 | 1,601 | 318 | 222 | 242 |

### June 2010 Crashes by Time of Day

| | |
|---|---|
| 0000-0600 hrs | 2 |
| 0600-0900 hrs | 6 |
| 0900-1200 hrs | 10 |
| **1200-1500 hrs** | **11** |
| **1500-1800 hrs** | **22** |
| 1800-2100 hrs | 8 |
| 2100-2400 hrs | 6 |

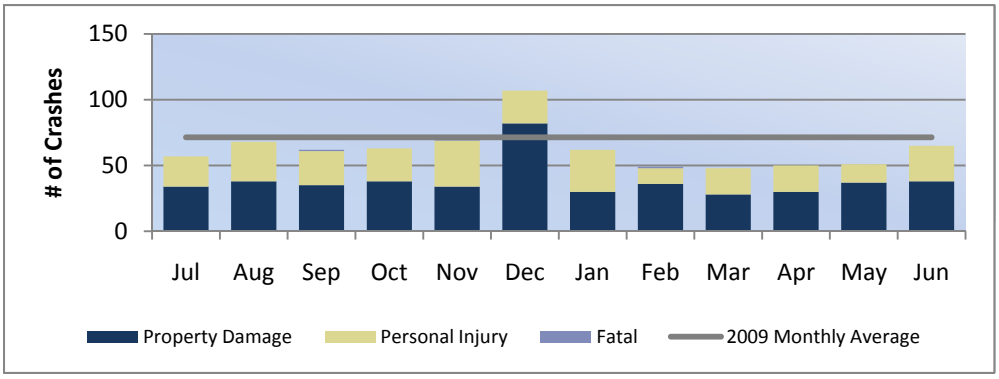


### June 2010 Crashes by Day of Week

| | |
|---|---|
| **Sunday** | **12** |
| Monday | 8 |
| Tuesday | 11 |
| Wednesday | 11 |
| **Thursday** | **15** |
| Friday | 3 |
| Saturday | 5 |

### June 2010 Top Crash Contributing Circumstances

Inattention (27)
Following Too Close (17)
Failed To Yield (9)
Distraction In/On Vehicle (7)

### April - June 2010 Top Crash Intersections

Eagle Rd & Highway 44 (6)
Blacks Creek Rd/ Kuna Mora Rd & Interstate 84 (4)
Chinden Blvd & Meridian Rd (3)
Eagle Rd & Plaza St (3)
Emmett Hwy & State St (3)
Star Rd & State St (3)
Eagle Rd & Chinden Blvd (3)
State St & Linder Rd (3)
Highway 44 & Edgewood Rd (3)
State St & Park Ln (3)
Highway 44 & Fisher Park Way (3)
Eagle Rd & Island Woods Dr (3)