Police Services Bureau
Monthly Report February 2013

Group A NIBRS Crime*

	YTD		Clearance Rate 2013 YTD	Past 3 Months		
	2012	2013		December	January	February
Person Crime*	97	105	40.0%	63	58	47
Property Crime*	236	188	12.8%	122	87	101
Society Crime*	99	130	86.2%	50	63	67
Total	**432**	**423**	**42.1%**	**235**	**208**	**215**
Felony	206	165	29.7%	67	77	88
Misdemeanor	226	258	50.0%	168	131	127

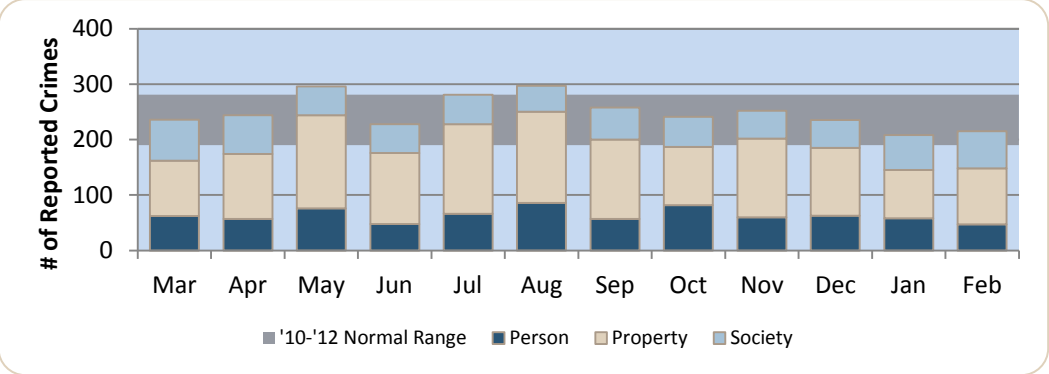

*Group A NIBRS Crime include the Person, Property, and Society offense categories listed below.
*Person Crimes: Assault, Homicide, Kidnapping/ Abduction, Forcible and Non-forcible Sex Offenses
*Property Crimes: Arson, Bribery, Burglary, Counterfeiting/ Forgery, Destruction/ Damage/ Vandalism of Property, Embezzlement, Extortion/ Blackmail, Fraud Offenses, Larceny/ Theft Offenses, Motor Vehicle Theft, Robbery, Stolen Property Offenses
*Society Crimes: Drug/ Narcotic Offenses, Gambling, Pornography/ Obscene Material, Prostitution, Weapon Law Violations

ACSO Jurisdiction Population

COMPASS 2012: 102,630
(2013 Population Estimates Not Available)

Group A NIBRS Crime Rate YTD (per 1,000)

2012: 4.2
2013: 4.1
% Change -2.1%

2012 Clearance Rates
(as of March 2013)

Person: 78.8%
Property: 32.1%
Society: 90.6%
Total: 56.7%
Felony: 50.0%
Misdemeanor: 61.2%

Note: High and Low designations are based on the normal ranges of the monthly totals for the previous 3 years.

Police Activity

	YTD		Past 3 Months		
	2012	2013	December	January	February
Calls For Service† (Total)	2,843	2,951	1,587	1,553	1,398
Total Response Time	8:36	8:47	7:51	8:56 high	8:38
Code 3‡ Calls For Service	73	72	39	38	34
Code 3‡ Response Time	4:36	5:44	5:18	5:44	5:44
Proactive Policing†	13,637	13,006	6,859	6,915	6,091
Reports (DR's)	2,090	2,053	956	1,085	968
Arrests§	450	396	214	219	177
Citations	1,251	1,131	612	575	556

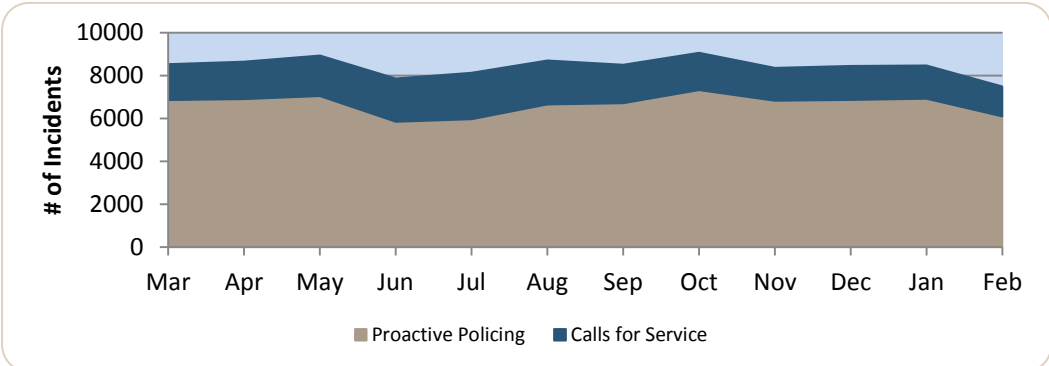

February 2013
Top Calls For Service

Suspicious Situation (92)
Vehicle Crash (91)
Welfare Check (90)
Reckless Driver (78)
Alarm (71)
Drunk Driver (63)

†Calls For Service: Citizen generated calls (911, non-emergency number, and cell phone); obligated
†Proactive Policing: Traffic stops, field interviews, flag downs, citizen contacts, directed patrols, selective traffic enforcement, & problem solving; unobligated time
‡Code 3: Call requiring an Emergency Response when one or more of the following conditions is believed to exist: situation involves imminent potential for serious injury or death to any persons, in order to prevent or halt a crime of violence, when a serious public hazard exists, or emergency response will enhance the likelihood of apprehending a felony suspect.
§Arrest totals are based on the area in which the original crime occurred.

Selected Crimes/Incidents

	YTD		Past 3 Months		
	2012	2013	December	January	February
Burglary: Vehicle	70	23	8	9	14
Residential	19	19	10	8	11
Commercial	6	12	7	8	4
Vandalism	48	38	43 high	13 low	25
Domestic Battery/Assault	21	30	23	17	13
Property/Security/ Construction Site Checks	4,209	4,183	2,189	2,332	1,851
Welfare Check Incidents	245	215	116	102	113
Suicide-Related Incidents**	58	57	29	30	27
Mental Hold Incidents	8	9	4	5	4

***Suicide-Related Incidents include Suicide, Attempted Suicide, Suicidal Subject, Hanging, and Overdose. (Please note that overdoses can be accidental or intentional.)*

Juvenile Crime
(by # of juveniles)

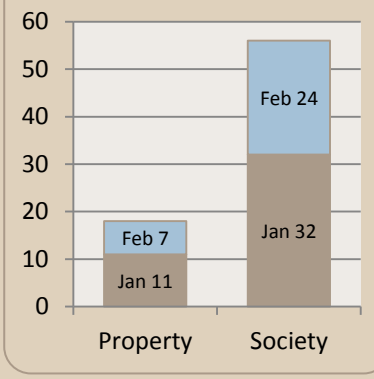

Traffic

	YTD		Past 3 Months		
	2012	2013	December	January	February
Total Crashes	**122**	**208**	**101 high**	**145 high**	**63**
Property Damage	80	156	74 high	110 high	46
Personal Injury	41	52	26	35 high	17
Fatal	1	0	1	0	0
Alcohol-Related Crashes	11	7	9	5	2
Traffic Stops	5,008	3,994	2,372	2,059	1,935
DUI Arrests	75	56	48	27	29
Moving Citations	441	454	229	235	219

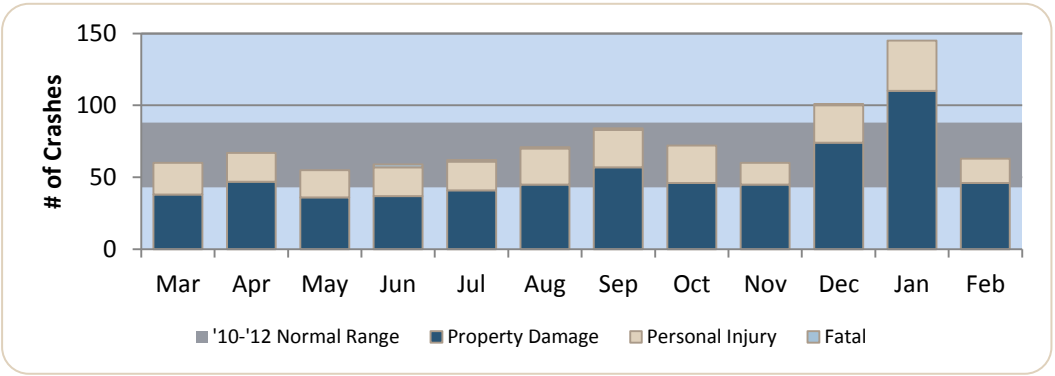

February 2013

Crashes by Time of Day

0000-0600 hrs	4
0600-0900 hrs	12
0900-1200 hrs	7
1200-1500 hrs	7
1500-1800 hrs	**17**
1800-2100 hrs	**13**
2100-0000 hrs	3

Crashes by Day of Week

Sunday	4
Monday	7
Tuesday	**13**
Wednesday	10
Thursday	8
Friday	**12**
Saturday	9

Top Crash Contributing Circumstances

Inattention (18)
Following Too Close (15)
Speed Too Fast For Conditions (14)

October - December 2012

Top Crash Intersections

Highway 44 & Eagle Rd (9)
State St & Linder Rd (6)
Star Rd & Chinden Blvd (4)
Eagle Rd & Riverside Dr/ Rivershore Ln (4)
Eagle Rd & Chinden Blvd (4)
Chinden Blvd & Meridian Rd (4)